

Look. Listen. Learn

Be aware. Fire can happen anywhere.

September 15, 2018 | Hands & Voices Annual Conference - Cheyenne, WY

About us



Meredith Hawes

Valerie Abbott



About NFPA



Global non-profit devoted to eliminating death, injury, property and economic loss due to fire, electrical and related hazards.

- Support for development, adoption, and enforcement of codes and standards
- Research and data analysis
- Technical training and certification
- Public education
- Outreach and advocacy

FAST FACTS

- Founded in 1896
- More than 60,000 members
- 6,000 volunteers
- 275+ technical code development committees
- 300 codes and standards
- 300 employees



Valerie's Story



AGENDA

- •Why are we here?
- •Fire Prevention Week history
- •2018 FPW theme:
 - Look!
 - Listen!
 - Learn!



Why are we here?

- How prepared are you?
- How prepared do you want to be?
- How prepared are other families with deaf and hard-of-hearing children (and adults)?
- How can we spread the word and help save lives?





Fire Prevention Week



Look!

Look!

 for places fire could start. Take a good look around your home. Identify potential fire hazards and take care of them.



Leading causes of home fire and prevention

- Cooking
- Heating
- Electrical
- Smoking



Cooking

- Unattended cooking
- 3 foot "kid-zone"
- Hot, Sometimes Hot & Not Hot

Turkey Fryer M Step is the states white you are trying, grilling, or making floor. If you below the bilation for even a Thyrica and schemes room, features, recenting, for bright woulder Useral's, found producting, breaks or our betw er Call #3-5 or the local emergency number ofter you Kesan a list resistry solven you're conducted to property. amail greace five. Smother the five by sliding the list over the pen and turn of the stovetop, hieve the is Funer over the turn of the heat and heep the stool

www.nfpa.org/public-education

significant use the store or stimetop.

short partial of time, sure off the stone.

anales from pany stroyetter.

IF YOU HAVE A COCKING FIRE... to Just get out When you leave, close the coor

not and you have a clear may not.



Hot /Sometimes Hot/Not Hot!






Video resources

https://www.nfpa.org/Public-Education/By-topic/People-at-risk/People-with-disabilities/Videos-in-American-Sign-Language



Heating

- Space heaters
- Maintenance
- Proximity





Electrical

- Cords
- Maintenance
- Wattage



There your place that bests reduces

Other decrease equipments (New Yorks for seconds)

1. Keep observe book away book children.

- Name The was belowed about classics make undo

1. The extension hands that have the little of an

If Administration could need the being more pas-

Non-Reserve Statistics Consumble

delps using busines are demograticable right

college during biomics and an right for

combine is contain only a desirable tree. Some laws com-

for time, along a state-distressory arrow. Pulgott theorems below to

IMPORTANT

REMINDER

Call Bedon South

#1-Charles of Application

edinal way to

underplayed different

secritoristano inple sociali







Smoking

- Where people smoke
- Putting them out
- Electronic Cigs/Vaping



Reducing the Risks











erantetion to do soch pet in prior britandolf, Romon sent, bit in a now and everyth clue new te sportly and easily coaled dox a videose when posticing to everythese.



The problem These between story a large amount of energy in a small

amount of space. Supplies before as of and the refrance before not designed for expectitions and the derigations is used any product, a situal mainter of these rediscless are other they can overheat, great time or regarder.

Safety Time

- Part year and one devices find an infest ty equalities! sesting laboratory.

 Manys Cilberthe storustatories's retrictions. Only use the forties that is neagred for the device.
- Put bother as in the cover the right way.

 Only say the charging card that come with the derice.

 On not charge a device-under your pillow, as your last or
- On soci place but belon in closed significant or easily them in





(Nanghin Bage

away boot anything that can cant hillen

Do not got filmum for betteries in the touch. Broyding is along a the best option.

I the serior hashown standally.







Listen!

Listen!

 for the sound of the smoke alarm. You could have only minutes to escape safely once the smoke alarm sounds.
 Go to your outside meeting place, which should be a safe distance from the home and where everyone should meet.



Specialized Smoke Alarms





Access to Alarms

- Contact your local fire department
 - Many fire departments have installation programs
 - State office
 - American Red Cross
 - Community Agencies



Learn!

Learn!

 two ways out of every room and make sure all doors and windows leading outside open easily and are free of clutter.



Home Escape Plan

- A home escape plan is your way out of your home if you have a fire. After you plan your escape, all family members should practice the escape plan every six months. The more you practice your escape plan, the more prepared you will be to take action in an emergency.
- If you have difficulty making an escape plan, call your local fire department and ask for assistance.

Creating a Home Escape Plan

Steps:

- Draw a map of your home
- 2 ways out of every room
- Windows and doors open easily
- Working smoke alarms





Creating a Home Escape Plan

- House numbers easily seen
- Talk with <u>everyone</u> in your family
- Know emergency numbers
- Practice!



Practice around your abilities





Practice around your abilities

For family members (and kids) who are Deaf

- How to prepare
- What type of specialized alarm do you have?
 - What does it do to alert?
 - How should they respond?
 - Cochlear implants/hearing aids





Fire





In a Fire...

- Feel your door
- Stay low
- Defend in place
- Get out & Stay out



In a Fire...

Rapid communication is key

If you are Deaf/hard-of-hearing consider ways you might

communicate

- Pen and paper

- Dry erase
- Knox Box
- Signs and signals







Resources

Support Recources

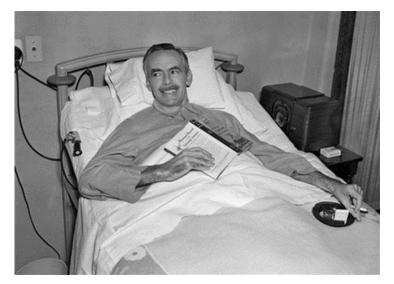








Thoughts?





Home Fire Sprinklers







Home Fire Sprinklers & Hollywood





Home Fire Sprinklers for real





For Kids!

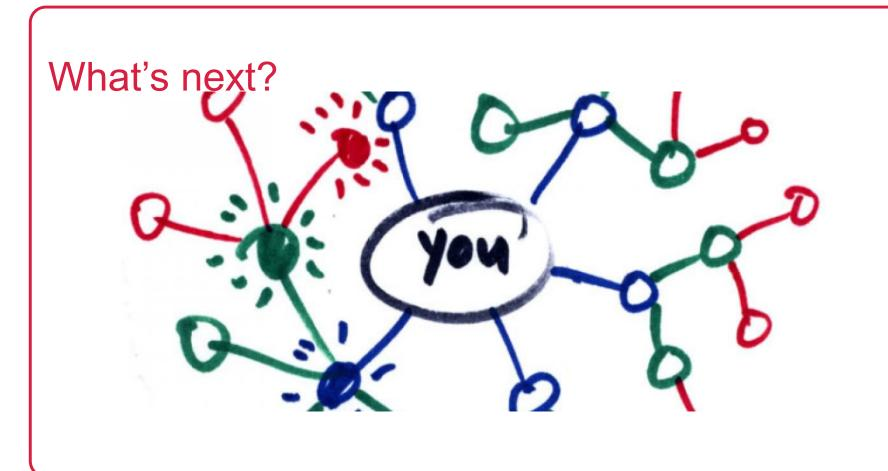
Sparky.org













It's Time to Take Action

AT HOME:

- Talk with your family
- Identify improvement areas
- "3 is Key" take action on 3 things within 3 weeks of getting home

IN MY COMMUNITY:

- Talk with my Hands & Voices chapter leaders
- Identify improvement areas
- "3 is Key" take action on 3 things within 3 months of getting home



Fire Safety Programming for Communities:

CREATE A LEARNING OPPORTUNITY IN YOUR COMMUNITY:

- Contact the NFPA to discuss ways to improve fire safety and preparedness among families with children who are d/hh in your state
- Identify local partners and state agencies, such as your state fire marshal, Red Cross, department for the deaf and hard of hearing





Fire Safety Programming in Virginia:

To view the recorded Webinars:

- www.vahandsandvoices.org
- Click on '2017 Fire Safety Webinars'
- Create an NFPA profile to view the Webinars





Contacts

NFPA Regional Education Specialists & the Public Education Network

Meredith Hawes

+1 617 984-7237 / mhawes@nfpa.org

Central / Mid-Atlantic Region

Delaware, Illinois, Indiana, Iowa, Kentucky, Maryland, Michigan, Minnesota, Missouri, New Jersey, New York, Ohio, Pennsylvania, Virginia, West Virginia, and Wisconsin

Kelly Ransdell

+1 617 984-7235 / kransdell@nfpa.org

New England / Southern Region

Alabama, Arkansas, Connecticut, Florida, Georgia, Louisiana, Maine, Massachusetts, Mississippi, New Hampshire, North Carolina, Oklahoma, Rhode Island, South Carolina, Tennessee, Texas, and Vermont

Western Region Meredith: KS, NE, SD, ND, MT, WY, CO, NM

Kelly: ID, UT, NV, AZ, WA, OR, CA, AK, HI

Alaska, Arizona, California, Colorado, Hawaii, Idaho, Kansas, Montana, Nebraska, Nevada, New Mexico, North Dakota, Oregon, South Dakota, Utah, Washington, and Wyoming

Laura King

+1 289 838-5158 / canadacrr@nfpa.org

Canadian Public Education Representative

Alberta, British Columbia, Manitoba, New Brunswick, Newfoundland and Labrador, Northwest Territories, Nova Scotia, Nunavut, Ontario, Prince Edward Island. Saskatchewan. Quebec. and Yukon



QUESTIONS?

THANK YOU

Meredith Hawes NFPA mhawes@nfpa.org

Valerie Abbott
Virginia Hands & Voices

<u>vahandsandvoices@gmail.com</u>

www.nfpa.org/publiceducation



IT'S A BIG WORLD.

LET'S PROTECT IT TOGETHER™



IT'S A BIG WORLD. LET'S PROTECT IT TOGETHER.™